Journal of Chemical and Pharmaceutical Research, 2014, 6(6):1902-1909



Research Article

ISSN: 0975-7384 CODEN(USA): JCPRC5

A mechanical analysis and research of the bouncing process of the table tennis

Fu Mingping

The School of Sports, Chuzhou University, Anhui, China

ABSTRACT

As sports activities are gaining a more and more important position in the mind of Chinese people, the table tennis has got an increasing amount of attention. This thesis shows that the movement of the table tennis is decided by two forms of motion trails and analyzes the impacts of different forces on the trails by conducting an in-depth analysis of the moving process of the table tennis and building and solving the mechanical model of the whole bouncing process of the table tennis through the combined usage of theories of mechanics.

Keywords: Table tennis, applied mechanics, mechanical model, vertical stress analysis, horizontal stress analysis

INTRODUCTION

Table tennis is very popular among the Chinese people. With the consecutive successes of Chinese athletes in table tennis in Olympics, this sport has become not only the domain of the athletes, but a favorable choice of every Chinese. However, table tennis is a greatly difficult sport which requires the player's agility and flexibility, thus, only after a long period of constant training can a player win his opponent in details like consciousness, pace, action and so on.

In this aspect, many scholars have made their efforts and gained some rewards, which provides favorable conditions for scholars from all sectors of the society to do research on table tennis and motives for some people to develop the sport of table tennis. For example, in their paper, Zhao Lei and other scholars analyze the flight process of table tennis and the simulation application in Matlab, build a model for the whole process of table tennis's landing on the table after being hit by the racket and then flight away from the table and they also analyze this model. Besides, they draw a curve graph by using the Matlab which reflects the motion trails of table tennis in a more direct way. Mu Zhiyong writes a paper analyzing table tennis' kinematic mechanics and analyzes the influences of sport mechanics on the moving process of table tennis from the perspective of physics. In their thesis *A Mechanical Analysis on the Improvements of Forehand Techniques to Pull the Ball Close to the Table*, Feng Jie and others study the close-table forehand defensive techniques of table tennis, find the restraining factors and their corresponding solutions through analysis and their great effects in table tennis competitions.

This thesis analyzes the influencing factors of table tennis based on the results of previous studies and shows table tennis' moving trails are influenced by factors like the speed and gravity during its flying process through stress analysis.

MECHANICAL ANALYSIS MODEL OF TABLE TENNIS STRESS ANALYSIS MODEL OF TABLE TENNIS'S FILIGHT PROCESS

The rotational angular velocity direction of table tennis after its collision with the racket is as shown in Picture 1:



Figure 1 Table tennis course

When table tennis collides with the racket, if the flight speed directions do not coincide with each other, then a lateral force and a curve are produced. The curve's pressure difference caused by rotation is called the lift force F_L , there is a correlation between the rotational frequency of the ball and the kinematic velocity, the corresponding equation is:

$$F_L = C_L \rho D^3 f v \quad (1)$$

The size of the air resistance that table tennis is under is related to the maximum cross-section area and the wind velocity as shown in Picture 2:

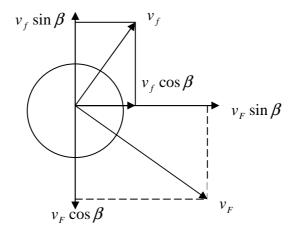


Figure 2 Tennis Stress Analysis1

Assuming the airflow that has not reached the ball is "state 1", while the airflow that has already reached the ball is "state 2", and $v_2 = 0$, according to the theory we can get the following equation:

$$P_1 + \frac{1}{2}\rho v_1^2 = P_2 + \frac{1}{2}\rho v_2^2$$
⁽²⁾

this is the air pressure per unit volume, $v_1 = v$, $v_2 = 0$,

then:

$$P_1 - P_2 = \frac{1}{2}\rho v^2$$

When the positive state 1 of the ball is under pressure P1, the air pressure is in a perfect condition, if P1 multiply by the maximum cross-section area A, then its corresponding resistance is:

$$F_d = (P_2 - P_1)A = \frac{1}{2}\rho Av^2$$
(3)

But considering the influence of other factors, the resistance coefficient is taken into consideration, then the final formula is:

$$F_d = \frac{1}{2} C_d \rho A v^2 \tag{4}$$

If the trail analysis of gravity influence is not taken into consideration, the stress condition of table tennis is as shown in the following picture:

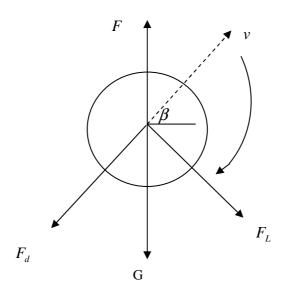


Figure 3 Tennis Stress Analysis2

From this, the following dynamic equation can be obtained:

$$m\frac{dv}{dt} = \frac{1}{2}C_d\rho Av^2$$
(5)

$$m\frac{v^2}{R} = C_L \rho D^3 f v \tag{6}$$

When the formula is deformed by using diameter d to replace the maximum cross-section area A, and v = v(t), a radius of curvature formula can be obtained:

$$R = R(t) = \frac{m}{C_L \rho d^3 f} v(t) \tag{7}$$

THE STRESS DECOMPOSITION MODEL OF TABLE TENNIS

When conducting an orthogonal decomposition of table tennis's stress conditions, the case is as shown in

Picture 3:

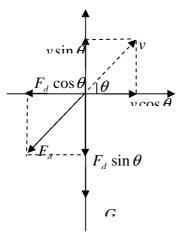


Figure 4 Tennis Stress Analysis3

VERTICAL STRESS ANALYSIS

The initial velocity in the vertical direction is $v \sin \beta$, the downward force of the direction is $F_d \sin \beta + G$, and its distance from the ground is S_0 .

During the ball's upward moving process:

$$v_{\pm} = v \sin \beta - a_{\pm} t \tag{8}$$

$$a_{\pm} = \frac{F_d \sin \beta + G}{m} \tag{9}$$

the rise time is:

$$t_1 = \frac{v \sin \beta \cdot m}{F_d \sin \beta + G} \tag{10}$$

the rise displacement is:

$$S_1 = \frac{1}{2} \frac{v^2 \sin \beta^2 m}{F_d \sin \beta + G} \tag{11}$$

the total vertical displacement: $S = S_0 + S_1$ (12)

When the ball is moving downward:

$$S = \frac{1}{2}at_2\tag{13}$$

the fall time is:

$$t_{2} = \sqrt{\frac{2mS_{0}}{F_{d}\sin\beta + G} + \frac{v^{2}\sin\beta^{2}m^{2}}{(F_{d}\sin\beta + G)^{2}}}$$
(14)

the time of the ball moving in the air is: $t = t_1 + t_2$

$$t = t_1 + t_2 \tag{15}$$

HORIZONTAL STRESS ANALYSIS

when the ball moves horizontally:

$$v_{\pm} = v \cos \beta - a_{\pm} t$$
 (16)

$$a_{\pm} = \frac{F_d \cos \beta}{m} \tag{17}$$

 $t = t_1 + t_2 \tag{18}$

Horizontal motion displacement is:

$$S_{\pm} = v \cos \beta \cdot t - \frac{1}{2} \frac{F_d \cos \beta}{m} \cdot t^2$$
(19)

THE TRAJECTORY MODEL OF TABLE TENNIS

There are two interactive forces---friction and the vertical impact force F---when the ball collides with the racket. Assuming the diameter of the ball is d, quality is m, the initial angle is 0, the initial velocity is 0, the time is t_1 , the speed of the racket is v, the corresponding parameter analysis is as shown in Picture 4:

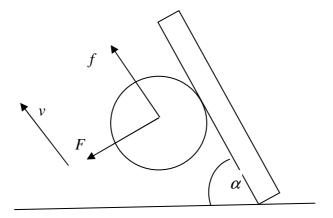


Figure 5 Parametric stress analysis Figure

the impulse of f is I_f , then the corresponding impulse of F is I_F , therefore, the torque that the friction is produced on the ball is $\frac{df}{2}$, and as a result of it, the impulse is $\frac{dfI}{2}$, when the rotational inertia of table tennis is in the barycenter:

$$I_{c} = \frac{2}{3}mr^{2} \ (r = \frac{d}{2})$$
⁽²⁰⁾

on the basis of relevant theorems:

 $I_F = mv_F - 0 \tag{21}$

$$I_f = mv_F - 0 \tag{22}$$

$$\frac{d}{2}I_f = I_c \omega - 0 \tag{23}$$

 ω is the final velocity of the angular velocity, v_f means the final velocity is in the direction of f, v_F means the final velocity is in the direction of F.

From the above, we can get:

$$v_f = \frac{I_F}{m} \tag{24}$$

$$v_F = \frac{I_f}{m} \tag{25}$$

$$\omega = \frac{dI_f}{2I_c} = \frac{3I_f}{md} \tag{26}$$

The component velocities along the horizontal and vertical axes are:

$$v_x = v_F \sin\beta + v_f \cos\beta = \frac{I_F}{m} \sin\beta + \frac{I_f}{m} \cos\beta$$
(27)

$$v_{y} = v_{f} \sin \beta + v_{F} \cos \beta = \frac{I_{f}}{m} \sin \beta + \frac{I_{F}}{m} \cos \beta$$
(28)

(27) (28) refer to the corresponding initial velocities of table tennis.

In its moving process, the ball is also under the impact of rotations of the axis due to the resistance, the gravity and the buoyancy force. The gravity can be inferred by using the formula:

$$G = mg \tag{29}$$

the buoyancy force of the ball is:

$$F \not \exists = \frac{1}{6} \rho_g \pi d^3 \tag{30}$$

the resistance is:

$$F_d = \frac{1}{2} G_d \rho v^2 \tag{31}$$

Thus, its kinematic equations are:

$$\begin{cases} m\frac{d^{2}x}{dt^{2}} = C_{L}\rho d^{3}fv\sin\beta + \frac{1}{2}C_{d}Av^{2}\cos\beta \\ m\frac{d^{2}y}{dt^{2}} = C_{L}\rho d^{3}\gamma v\cos\beta + \frac{1}{2}C_{d}Av^{2}\sin\beta - \frac{1}{6}g\rho\pi d^{3} + mg \end{cases}$$
(32)

THE CONTACT MODEL OF TABLE TENNIS AND THE DESKTOP

Assuming the velocity of the centre of the ball is v_e . When the ball hits the desktop, this velocity can be categorized into two directions both horizontally and vertically, namely, $v_{ex} \\ v_{ey}$, its corresponding friction impulse is $S_f = \mu_0^t N dt$, the elastic impulse is $S_N = {}_0^t N dt$, and the corresponding analysis is as shown in Picture 5:

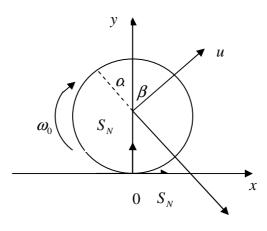


Figure 6 Mechanical Analysis ball collision with the desktop

From the above formula, it is known $v_0 = v_{ex} - r\omega_0$ and the velocity at the point of 0 is v_0 . If $v_0 < 0$, then $v_{ex} > r\omega_0$, the ball relatively slides forward, or, the ball is moving along the negative direction of x axis. On the contrary, when $v_{ex} > r\omega_0$, the ball will move along the positive direction of x axis, therefore, we should take these two conditions into consideration:

If $v_0 > 0$, we can get the following equations according to the collision theory of rigid body motion:

$mu_x - mv_{ex} = -s_f$	(33)
$mu_y - mv_{ey} = -s_N$	(34)
$\omega I_x - \omega_0 I_c = s_f r$	(35)

Since the rotational inertia of the ball is $I_c = \frac{2}{3}mr^2$, then we can know the following equation with the help of the recovery coefficient:

$$u_{y} = -ev_{ey} \tag{36}$$

And we can get the following formulas based on the above formula:

$$\begin{cases}
 u_{y} = -ev_{ey} \\
 \gamma' = \gamma - \frac{3\mu}{4\pi r}v_{ey}(e+1) \\
 u_{x} = v_{ex} + \mu v_{ey}(e+1)
 \end{cases}$$
(37)

(1) if $v_0 < 0$, the equations can be solved by using the collision theory of rigid body motion:

$$\begin{cases}
 u_{y} = -ev_{ey} \\
 \gamma' = \gamma + \frac{3\mu}{4\pi r} v_{ey}(e+1) \\
 u_{x} = v_{ex} - \mu v_{ey}(e+1)
 \end{cases}$$
(38)

The above-mentioned two equations are similar in their formulations and thus a correlation can be build between them since the ball is under the gravity, the buoyancy force, the air resistance and the Magnus force caused by rotation.

CONCLUSION

This thesis conducts an in-depth mechanical research of table tennis by building a mechanical model and analyzes the moving process of table tennis. It also analyzes every procedure from the ball's release from the hand to its return and the influencing factors by using some mechanical theories. The mechanical models it has built are not only applicable to table tennis, but also to other forms of sports like football. This paper will have a profound influence on the development of table tennis.

Acknowledgment

Awarded quality project of Anhui Provincial Department of Education "Study on the Practice of Sports Classroom Teaching Strategies in Anhui Colleges and Universities."Project number: 2013jyxm233

REFERENCES

[1]Wu Huanqun. Qin Zhifeng. Xu Shaofa. A Quantitative Research of the Rotation of Table Tennis. 2000. (01)

 $\cite{1.1} \cite{1.1} \cite{1.1$

[3].GOLDSTEIN S Modern developments in fluid dynamic.1938

[4]. Tang Jianjun. *Journal of Beijing Sport University*. **2006**(02)

[5].Zhao Lei. Xiao Hui. He Renjie. Li Cheng. Mechanical Analyses of Table Tennis's Flight Process and A Matlab Simulation. [Journal]—Journal of Jiujiang college (natural science edition)

[6].Zhang Huiqin. The Rotation of Table Tennis. 1986.

[7].Yang Shuan. Zhang Xiaopeng. Sports Science.2000(02)

[8].Wu Huanqun. *Journal of Beijing Sport University*.**2004**(02)

[9].Zhang Yuanhui. Wei Wei. Yu Dan. Optoelectronics.2009(6)